Firearms Registry Public Website

Data Reporting – April 2024







Topics

Amnesty Transactions by Firearm

- Total number of firearms surrendered by month
- Total number of firearms surrendered by category

Permits to Acquire

- Number of permits to acquire a firearm applied for
- Number of Permits to acquire a firearm issued
- Average processing time by the Firearm Registry

Dealer Transactions

- Number of acquisitions
- Number of disposals
- Total transactions

Firearms Licences

- Numbers of licences holders
- Numbers of licence holders per category
- Numbers of registered firearms
- Number of firearms per category







Caveat for Gun Safe data

Gun Safe data does **not** include paper-based applications. Paper based applications represent 2.5% of all transactions. Average processing times for paper-based applications are longer than online applications due to delays associated with postage and manual handling. All licence holders are encouraged to use the Gun Safe system wherever possible.

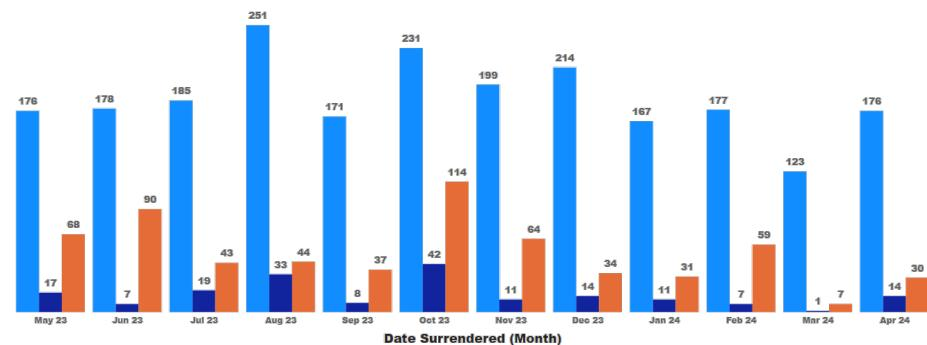




Firearms Surrendered

Firearms Surrendered to Dealers and Police

Surrendered to Dealer ● Dealer to Police for Disposal ● Surrendered to Police



Total Firearms handed in during Amnesty from 1 July 2021:

- 9214 handed in to Dealers
- 3699 handed in to Police of which 793 were handed to Police by Gun Safe Dealers for destruction/disposal

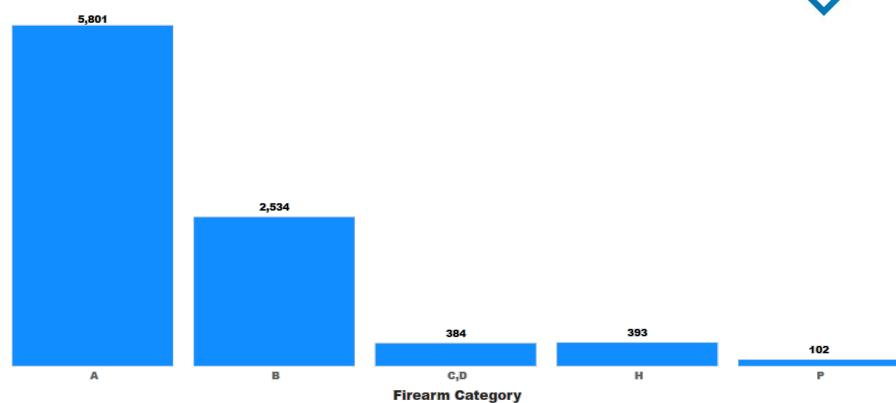




NSW PERMANENT FIREARM AMNESTYFIREARMS HANDED IN



Total Firearms Surrendered to Dealers by Category



Total surrendered to Dealers by category to April 2024 = 9214 firearms

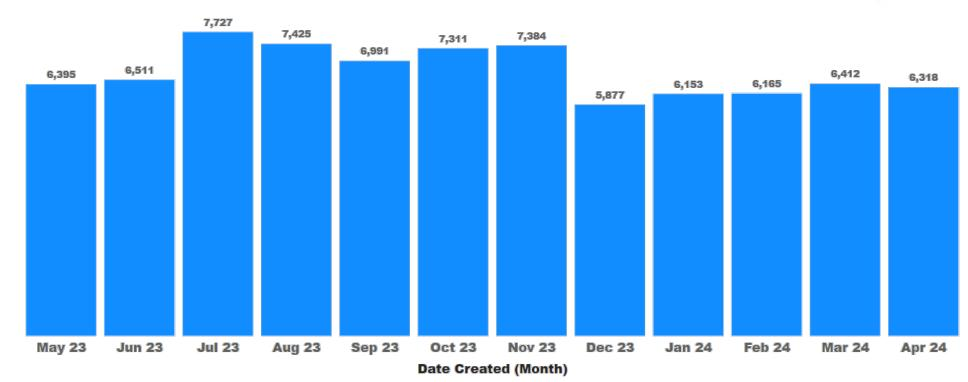




PTA Applications



PTA Applications Submitted per Month



PTA data includes:

 Total Number of Permits to Acquire applied for not including draft or cancelled applications.

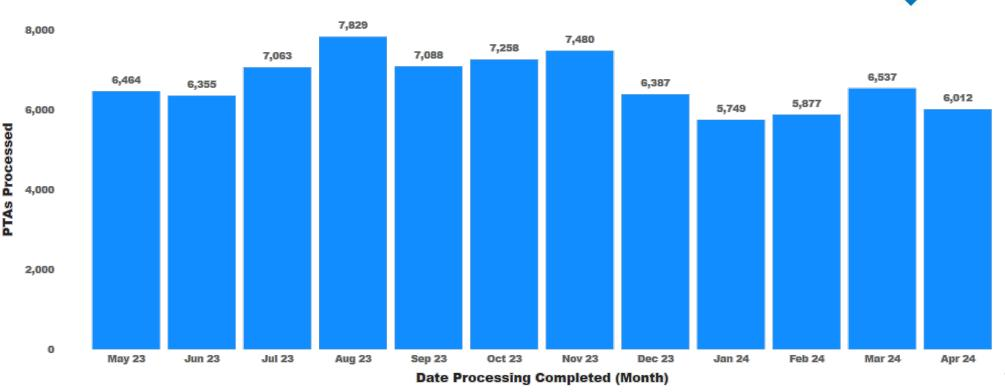




MAJOR CUSTOMER APPLICATIONSPERMITS TO ACQUIRE



PTAs Finalised per Month



Total Number of PTAs finalised each month including:

- Expired
- Issued
- Lapsed
- Refused
- Re-issued
- Revoked
- Suspended
- Used
- Finalised

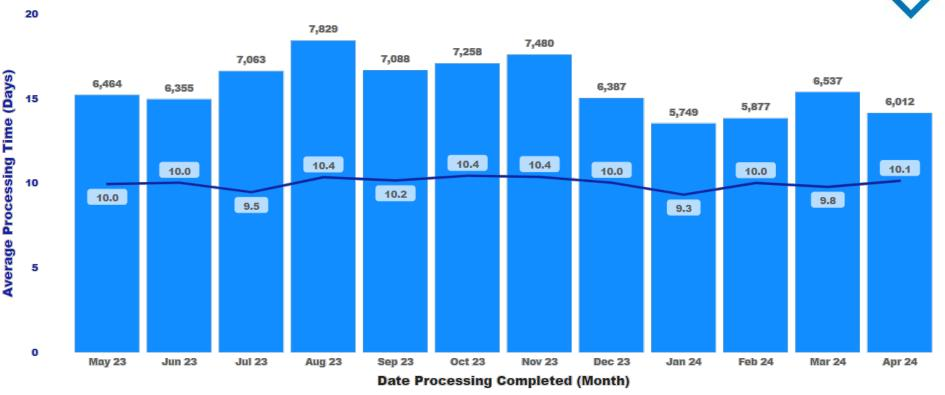




MAJOR CUSTOMER APPLICATIONS PERMITS TO ACQUIRE



Average Processing Time & PTAs Processed per Month



Please note:

8,000

6,000

4,000

2,000

 Average Processing Times is inclusive of 28 day cooling off period





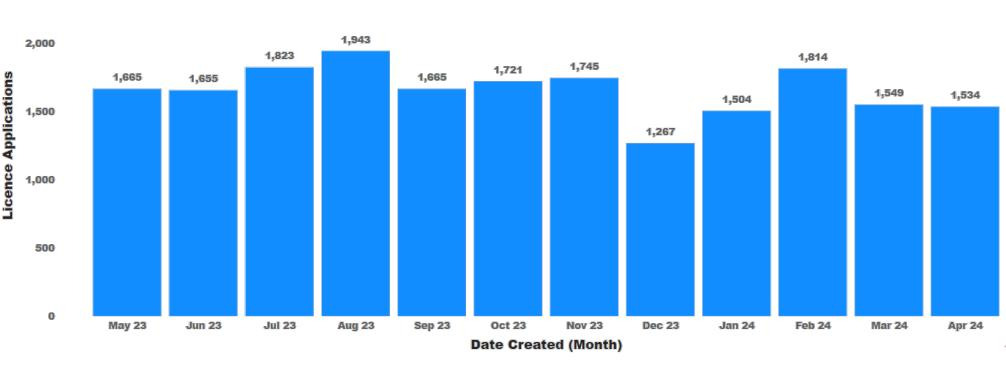
MAJOR CUSTOMER APPLICATIONS

NEW LICENCE APPLICATIONS

2,500



New Licence Applications Submitted per Month



New Firearms Licence applications data includes:

 Total Number of applications submitted not including draft or cancelled applications



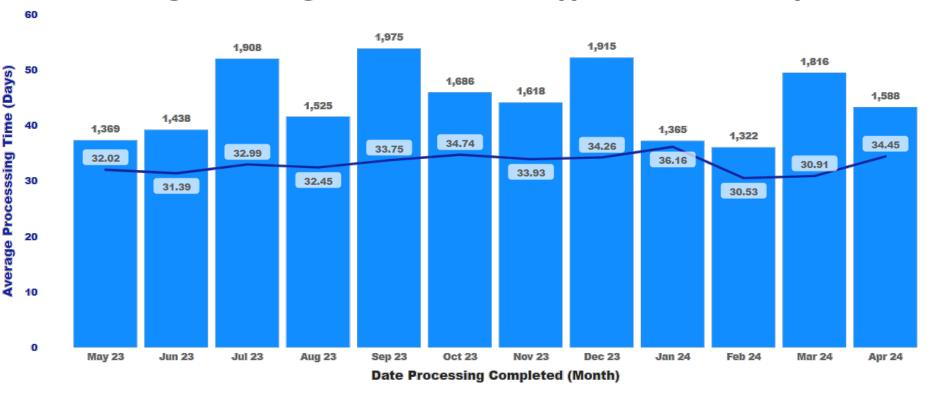


MAJOR CUSTOMER APPLICATIONS

NEW LICENCE APPLICATIONS



Average Processing Time & New Licence Applications Processed per Month



Please note:

2,000

1,500 🗖

1,000

500

 Average Processing Times are inclusive of the 28-day cooling off period



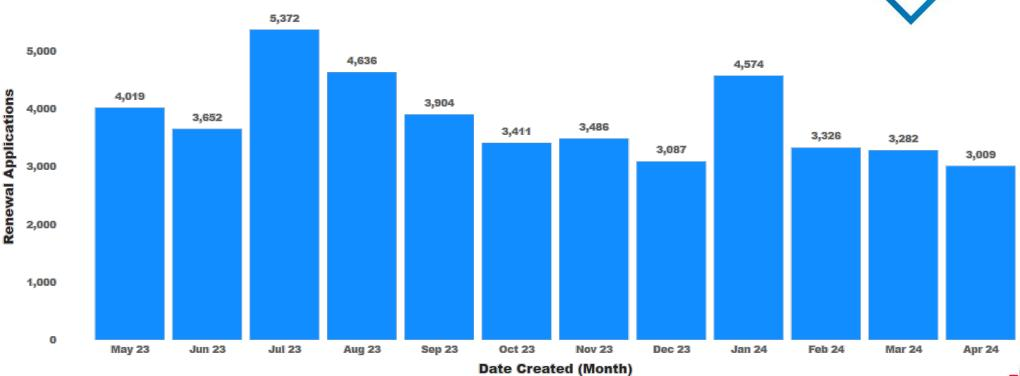


MAJOR CUSTOMER APPLICATIONS LICENCE RENEWALS

6,000







Renewal data includes:

 Total Number of Renewals submitted not including draft or cancelled applications.

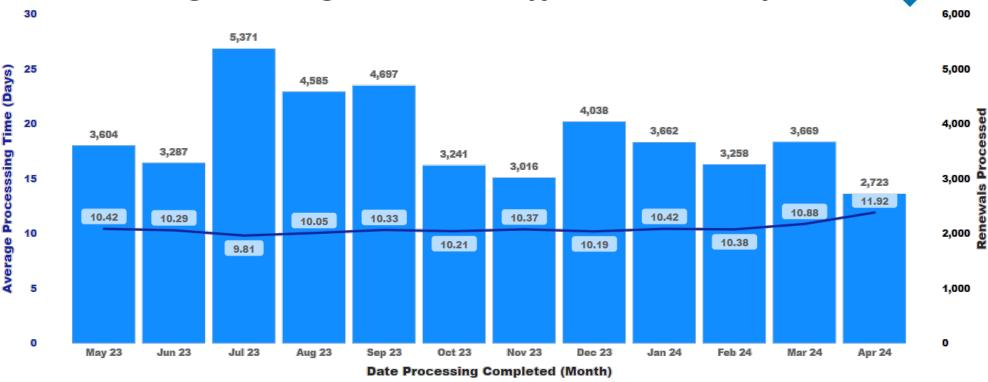




MAJOR CUSTOMER APPLICATIONS LICENCE RENEWALS



Average Processing Time & Renewal Applications Processed per Month







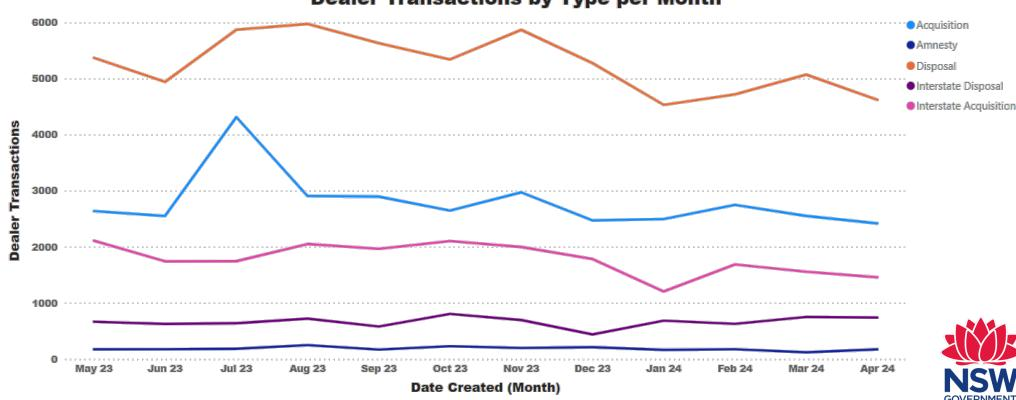
BUSINESS TRANSACTIONS

DEALER TRANSACTIONS





Dealer Transactions by Type per Month







LICENSING STATISTICS LICENSING AND FIREARM INFORMATION





Number of firearm licence holders in NSW

251,902

Number of registered firearms in NSW

1,121,219

Notes:

- Total licence holders includes Individual, Business, Club,
 Dealer Business, Club Armourer and Theatrical Armourer firearms licences
- Data valid at 28 Apr 2024



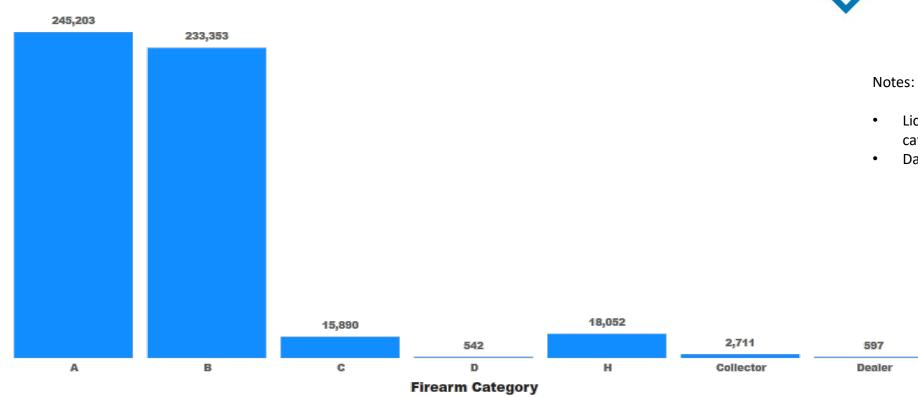




LICENSING AND FIREARM INFORMATION

Current Licences





- Licence holders may have multiple categories on the one licence
- Data valid at 28 Apr 24



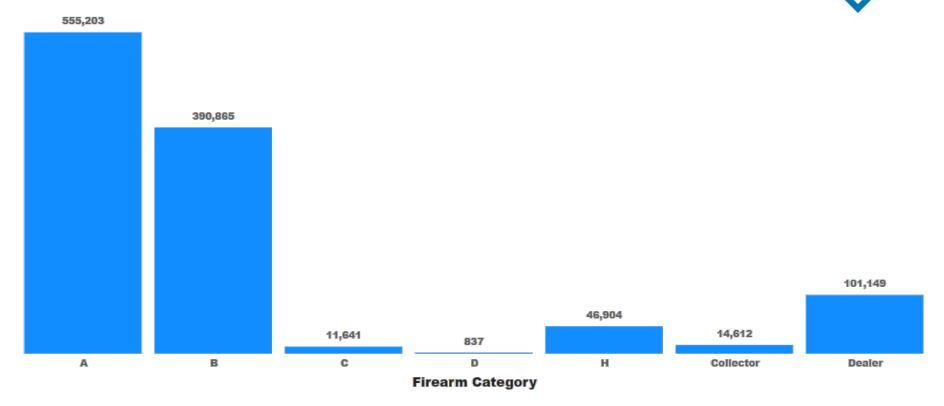


LICENSING STATISTICS LICENSING AND FIREARM INFORMATION





Registered Firearms by Category




Notes:

Data valid at 28 Apr 24







Thank you



